

Understanding and Addressing Challenging Behaviors:

Expect Success

Webinar 9
Behavior Intervention Plan:
Objectives and Data



2

Process of FBA for Individuals with Challenging Behavior:

Behavior Intervention Plan (BIP)

Challenging Behavior

4

3

Copyright © OCALI 2021 No part of this document may be reproduced, copied, distributed, modified, or adapted, without the prior written permission of OCALI.

We Have 3 Opportunities to Change Behavior

- Before (antecedent) the behavior occurs: 80% of interventions need to happen here
- 2. During (behavior) the occurrence of the behavior: staff model appropriate behavior by managing themselves
- 3. After (consequence) the behavior occurs: make it right and teach skills rather than using discipline

Hartwig, 2015, Behavioral Practices for a Positive Learning Environment in the Common Core Era

Challenging Behavior

Behavior Intervention Plan (BIP)

- Plan for how the team will address the challenging behavior using the information discovered in the FBA
- Key components:
 - · Behavior function and replacement behavior
 - · Changes in environment (antecedent procedures)
 - · Teaching of replacement behavior
 - Reinforcement plan for new behaviors
 - How to respond to occurrences of the target behavior
 - · Data collection procedures
 - Implementation and team communication steps

Browning-Wright, et al, 2007 & Pennington, 2019



5

12. Behavior Intervention Plan (Use Guiding Questions document) Behavioral Objectives (Condition where it will [Leave Blank] occur/decrease or increase/measurement) Objective to Decrease Target Behavior BIP (Based on baseline data) Section 12 of the Objective to Increase Replacement Behavior form Data Collection Procedures Antecedent Procedures (Look back to Items 1, 3, 7, and 8) Procedures in Response to Target Behavior (including Procedures to Teach Replacement Behavior (including Safety Procedures mplementation and Monitoring of Plan Challenging Behavior

Behavioral Objectives & Data Collection

- Components:
 - · Condition where it will occur
 - · Whether it will decrease or increase
 - Measurement from baseline data to goal data over what period of time
- For the BIP, your team will:
 - · Write an objective for decreasing the target behavior
 - · Write an objective for increasing the replacement behavior
 - Write data collection procedures

O, Cl	nallenging Expect Si	Behavior	0
0	Expect Si	/ccess	6

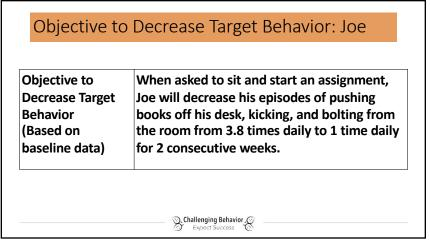
Copyright © OCALI 2021 No part of this document may be reproduced, copied, distributed, modified, or adapted, without the prior written permission of OCALI.

Objective to Decrease Target Behavior: Molly

Objective to
Decrease
Target
Behavior
(based on
baseline data)

When sitting at circle time, Molly will decrease her screaming that is loud enough to interrupt the teacher's instruction to class from 2.6 episodes lasting 2.8 minutes to 1 episode lasting 30 seconds measured during the first 30 minutes of circle time daily for five consecutive days.

Challenging Behavior C



Objective to Decrease Target Behavior: Rubin


Objective to Decrease Target Behavior: Rubin will:

- decrease putting his head down and not completing his assignments from 80% of the time to 20% of the time for 2 consecutive weeks.

- decrease not joining a small group from 86% of the time to 30% of the time for 2 consecutive weeks.

10

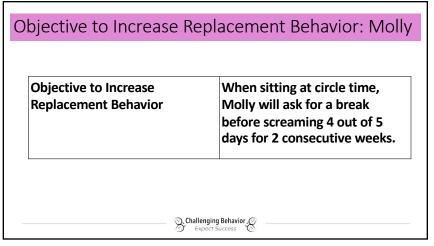
9



Your Team's Turn: Objective to Decrease **Target Behavior** FBA & BIP Form **Guiding Questions Document** Behavioral Objectives (Condition | Leave Write an objective including: where it will occur/decrease or Blank] What is the condition/situation increase/measurement) the target behavior occurs in **Objective to Decrease Target** • The target behavior (#4 on **Behavior** form) to decrease (Based on baseline data) Measurement from baseline Objective to Increase data to goal data over what period of time Replacement Behavior **Data Collection Procedures** Challenging Behavior

11 12

Copyright © OCALI 2021 No part of this document may be reproduced, copied, distributed, modified, or adapted, without the prior written permission of OCALI.



Objective to Increase Replacement Behavior: Joe

When Joe doesn't understand directions, he will show a pass that allows him to go to home base for 75% of the occurrences for 2 consecutive weeks.

14

13

Objective to Increase Replacement Behavior: Rubin Objective to Increase Replacement Behavior Rubin will go to the class help desk, get his choice work folder, and participate in chosen assignments until staff can support him with difficult assignments, can help Rubin see the connection of the assignment to his future 80% of occurrences and/or help him join and participate in a small group 70% of occurrences.

Your Team's Turn: Objective to Increase Replacement Behavior **FBA & BIP Form Guiding Questions Document** Behavioral Objectives (Condition **[Leave** Write an objective including: where it will occur/decrease or Blank] What is the condition/situation increase/measurement) where the replacement **Objective to Decrease Target** behavior will occur Behavior • The replacement behavior (#11 (Based on baseline data) on form) that will increase Measurement over what Objective to Increase period of time Replacement Behavior **Data Collection Procedures** Challenging Behavior

15

Copyright © OCALI 2021 No part of this document may be reproduced, copied, distributed, modified, or adapted, without the prior written permission of OCALI.

Data Collection Procedures Components: • Who will collect the data • What data is being collected • When/where the data will be collected • Who will graph the data and how often

Data Collection
Procedures: Molly

Each day for two weeks when Molly is sitting at circle time, the teacher and/or paraprofessional will record (1) each incidence and duration of screaming; (2) each time she asks for a break. At the end of each day, the teacher or para will add the data to the graphs on the computer.

17

Challenging Behavior Expect Success

Data Collection Procedures: Joe Joe's teachers or aide will track daily on a shared online document each time a direction for an assignment is given and whether he (1) starts the assignment independently or asks for help; (2) pushes books/kicks/bolts from the room. At the end of each week, the intervention specialist will add the data to the online graphs. For implementation data on replacement behavior, Joe's teachers or aide will additionally track the total times Joe is given a request to start an assignment and whether he (1) starts independently or (2) uses home base pass including level of prompting (independent, gesture to visual, verbal).

Data
Collection
Procedures

• Requests completed
• Requests not completed
• Total requests to join/participate in small group
• Joined/participated in group
• Didn't join

At the end of each week, the ED teacher will graph the data and send to the

For implementation data on the replacement behavior, Rubin's teachers or aide will additionally track:

will additionally track:

•Number of times he goes to the help desk and engages in choice work

- · Does or doesn't re-engage with the original assignment or
 - Join/participate in small group

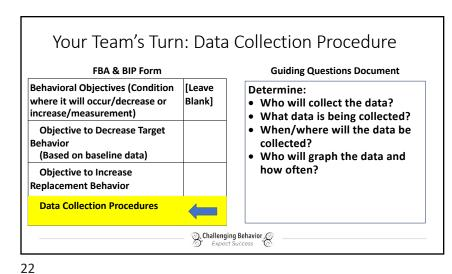
Data Collection Procedures: Rubin

Challenging Behavior Expect Success

19

Copyright © OCALI 2021 No part of this document may be reproduced, copied, distributed, modified, or adapted, without the prior written permission of OCALI.

Behavior Steps Plan Chart: BIP Data Collection					
Procedure					
Procedure					
Behavior Plan Steps Chart					
⊕ ✓ When	Challenging Behavior: Expect Success Process Complete Each Step				
	Select the target individual. Create the behavior team.				
	Identify underlying issues that may be associated with the behavior. Informal assessment questions are provided in the Guiding Questions Document: Section 1. Underlying Issues. See Behavior Form: Section 1. Underlying Issues	La displace de la constante de			
	Define the behavior in measureable terms. Questions to consider: What behavior is having an impact on the individual's ability to access learning, least restrictive environment, social opportunities, or safety? What behavior is the team going to focus on to learn a new process? See Behavior Form: Section 4. Target Behavior	Description was			
	Think about actions and reactions of adults and peers. Use the questions to identify one thing others do that make things worse for your includidual and one thing others do that make things better. See Behavior Form: Section 2. Impact of Actions and Reactions of Adults and Peers	Section Sect			
	Identify antocedents, setting events, quick triggers, precursor behaviors, and consequences. These are you initial ideas related to the target behavior identified in Section 4. You may refine as you go through the process. To discover potential antecedents and consequences use the questions	James de Company de Co			
Challenging Behavior Expect Success					



Copyright © OCALI 2021 No part of this document may be reproduced, copied, distributed, modified, or adapted, without the prior written permission of OCALI.